
ACPL DIGEST (Jun-21)

Abbasi and Company (Pvt.) Limited (ACPL) is amongst the notable financial brokerage firms in Pakistan. The company is a TREC holder of Pakistan Stock Exchange Limited (PSX) and is a universal member of Pakistan Mercantile Exchange Limited (PMEX). Pakistan Credit Rating Agency (PACRA) has assigned the initial broker rating of "BFR 2" with "Stable" outlook to Abbasi and Company (Pyt.) Limited.



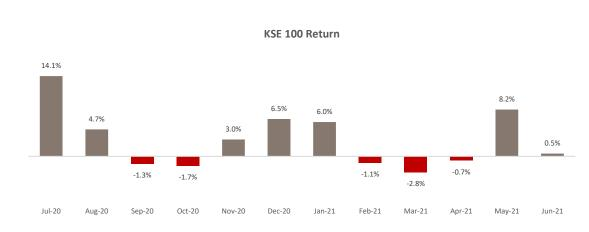
ACPL DIGEST (Jun-21)



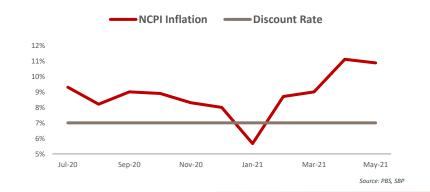
Remittances		Exports		Imports		Current Account Bala	ance	Fiscal Balance	
May-21	▲ 33.5%	May-21	1 8.5%	May-21	▲ 85.9%	May-21	\$632mn	9MFY21	Rs.1.65tn
11MFY21	▲ 29.4%	11MFY21	1 4.0%	11MFY21	▲ 22.5%	11MFY21	\$153mn	Primary	Rs.452bn

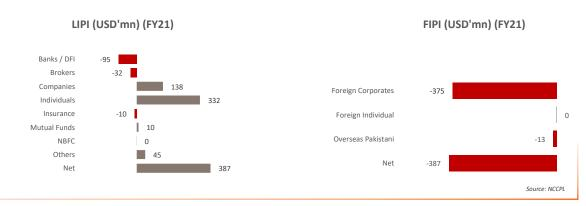
After posting the encouraging return of 8.2% in May-21, the index closed the month of Jun-21 with an insignificant return of 0.5%. However, on annual basis, the index performed extremely well and posted an absolute return of 37.6% in FY21 against 1.5% in FY20. The most encouraging development during the year was the sharp recovery in economy fueled by the robust growth in remittances and government's policy of keeping the businesses open with SOPs amid the third wave of Covid-19.

Going forward, we expect the stock market to perform well in the long term as the expansionary fiscal policy adopted by the government in the recent budget would help the economy to grow further. However, in the short term, the addition of further six points in FATF's action plan, the probable hike in interest rate in coming months amid rising inflationary pressure, and the depreciation of Pak Rupe amid widening of CAD would keep the market performance in check. Please refer to the third page of this document for scrip recommendations.









ACPL DIGEST (Jun-21)



(USD' mn) (FY21)

		Cement	Banks	Fertilizer	Food	E&P	ОМС	Power	Tech	Textile	Others	Gross
	Banks / DFI	-9.61	8.77	-7.18	-6.01	5.58	-3.59	-40.49	-8.53	-10.01	-26.30	-97.36
	Broker Proprietary Trading	-1.46	-6.58	-6.08	6.18	7.10	2.51	2.63	-13.76	0.11	-22.53	-31.88
	Companies	4.42	45.82	-20.99	-11.26	18.88	-9.31	2.76	6.35	6.46	95.17	138.29
LIPI	Individuals	9.35	70.23	92.53	20.13	57.94	30.69	43.73	2.89	8.17	-10.75	324.91
Portfolio	Insurance Companies	-8.16	-58.92	-11.50	2.71	-0.48	8.96	4.56	14.63	-15.45	55.20	-8.47
	Mutual Funds	27.33	3.01	-28.10	-2.67	-2.84	-4.89	-8.96	-10.22	12.11	41.10	25.87
	NBFC	-0.02	1.27	0.09	-0.60	-0.26	-1.04	0.83	0.59	0.01	-0.17	0.70
	Other Organization	-22.20	50.32	2.42	0.14	3.92	-8.94	5.82	1.76	-1.74	3.77	35.28
	LIPI Total	-0.34	113.91	21.18	8.62	89.84	14.39	10.88	-6.31	-0.34	135.49	387.33

(USD' mn) (FY21)

		Cement	Banks	Fertilizer	Food	E&P	ОМС	Power	Tech	Textile	Others	Gross
	Foreign Corporates	-15.57	-122.39	-18.55	-9.15	-95.00	-10.96	-11.06	7.63	0.80	-100.51	-374.76
FIPI Portfolio	Foreign Individual	0.18	-1.38	-0.22	0.02	0.18	-0.09	-0.02	-0.35	0.11	1.63	0.07
rortiono	Overseas Pakistani	15.73	9.86	-2.41	0.50	4.98	-3.34	0.19	-0.97	-0.57	-36.61	-12.64
	Total	0.34	-113.91	-21.18	-8.62	-89.84	-14.39	6.43	6.31	0.34	-135.48	-387.33

Source: NCCPL

SCRIP RECOMMENDATIONS



Textile Composite	Texti	le C	com	po	site
-------------------	-------	------	-----	----	------

	Stance	Target P	rice	LDCP	Upside (%)	BV (T)	P/B (T)	Divid	end	D/Y - F (%)	EPS	;	EP	S	P/E (F)	Shares ('mn)	Free Float ('mn)
NCL	BUY	Dec 21	90	50.29	79.0 ▲	56.8	0.9	FY21E	1.75	3.5	9MFY21	15.11	FY21E	20.97	2.4	240	108
ILP	BUY	Dec 21	80	70.03	14.2 ▲	19.9	3.5	FY21E	2.00	2.9	9MFY21	5.29	FY21E	7.26	9.6	869	130
GATM	BUY	Dec 21	60	50.73	18.3 ▲	32.6	1.6	FY21E	1.50	3.0	9MFY21	8.08	FY21E	9.59	5.3	428	107

Oil & Gas Exploration Companies

	Stance	Target Price	LDCP	Upside (%)	BV (T)	P/B (T)	Divid	end	D/Y - F (%)	EPS	EPS	P/E (F)	Shares ('mn)	Free Float ('mn)
OGDC	BUY	Dec 21 125	95.03	31.5 ▲	160.0	0.6	FY21E	6.10	6.4	9MFY21 15.45	FY21E 21.04	4.5	4,301	645
PPL	BUY	Dec 21 100	86.83	15.2 ▲	126.7	0.7	FY21E	-	0.0	9MFY21 14.01	FY21E 18.48	4.7	2,721	482
POL	HOLD	Dec 21 400	393.86	1.6 ▲	141.9	2.8	FY21E	36.60	9.3	9MFY21 33.74	FY21E 42.24	9.3	284	108
MARI	BUY	Dec 21 1,800	1524.39	18.1 ▲	698.0	2.2	FY21E	6.00	0.4	9MFY21 175.08	FY21E 237.10	6.4	133	22

Pharmaceuticals

	Stance	Target Price	LDCP	Upside (%)	BV (T)	P/B (T)	Dividend	D/Y - F (%)	EPS	EPS	P/E (F)	Shares ('mn)	Free Float ('mn)
HINOON	BUY	Dec 21 750	600.00	25.0 ▲	115.8	5.2	CY21E 18.00	3.0	1QCY21 10.74	CY21E 42.97	14.0	35	9
SEARL	BUY	Dec 21 320	242.62	31.9 ▲	66.5	3.6	FY21E 3.00	1.2	9MFY21 8.98	FY21E 13.82	17.6	240	108
AGP	HOLD	Dec 21 120	117.33	2.3 ▲	30.2	3.9	CY21E 3.50	3.0	1QCY21 1.37	CY21E 5.50	21.3	280	84

Technology & Communication

	Stance	Target Price	LDCP	Upside (%)	BV (T)	P/B (T)	Divide	end	D/Y - F (%)	EPS		EPS	P/E (F)	Shares ('mn)	Free Float ('mn)
SYS	SELL	Dec 21 380	560.22	32.2 ▼	52.9	10.6	CY21E	5.00	0.9	1QCY21	3.83	CY21E 17.82	31.4	123	62

Food & Personal Care Products

	Stance	Target P	rice	LDCP	Upside (%)	BV (T)	P/B (T)	Divid	end	D/Y - F (%)	EPS		EP:	S	P/E (F)	Shares ('mn)	Free Float ('mn)
MFL	SELL	Dec 21	28	41.05	31.8 ▼	55.3	0.7	FY21E	-	0.0	9MFY21	0.12	FY21E	0.26	157.9	122	47
TOMCL	SELL	Dec 21	27	36.74	26.5 ▼	23.3	1.6	FY21E	-	0.0	9MFY21	1.88	FY21E	2.47	14.9	112	50
UNITY	HOLD	Dec 21	45	44.52	1.1 ▲	5.9	7.6	FY21E	0.90	2.0	9MFY21	2.68	FY21E	3.74	11.9	994	76

Real Estate Investment Trust

	Stance	Target Pri	ice	LDCP	Upside (%)	BV (T)	P/B (T)	Divid	end	D/Y - F (%)	EPS		EP:	S	P/E (F)	Shares ('mn)	Free Float ('mn)
DCR	HOLD	Dec 21	11	11.02	0.2 ▼	23.1	0.5	FY21E	1.17	10.6	9MFY21	0.90	FY21E	1.21	9.1	2,224	556

SCRIP RECOMMENDATIONS



Commercial Banks

	Stance	Target F	Price	LDCP	Upside (%)	BV (T)	P/B (T)	Dividend	D/Y - F (%)	Recent l	EPS	Expected EPS	P/E (F)	Shares ('mn)	Free Float ('mn)
MCB	BUY	Dec 21	205	159.83	28.3 ▲	160.4	1.0	CY21E 20.00	12.5	1QCY21	5.73	CY21E 29.14	5.5	1,185	415
BAHL	BUY	Dec 21	90	70.12	28.4 ▲	71.9	1.0	CY21E 5.00	7.1	1QCY21	4.14	CY21E 15.05	4.7	1,111	722
BAFL	BUY	Dec 21	42	32.18	30.5 ▲	51.2	0.6	CY21E 4.00	12.4	1QCY21	1.95	CY21E 7.35	4.4	1,777	563
ВОР	BUY	Dec 21	11	8.40	31.0 ▲	19.8	0.4	CY21E 1.00	11.9	1QCY21	0.69	CY21E 2.80	3.0	2,644	1,116

Cement

	Stance	Target P	Price	LDCP	Upside (%)	BV (T)	P/B (T)	Divid	end	D/Y - F (%)	EPS		EP	S	P/E (F)	Shares ('mn)	Free Float ('mn)
FCCL	BUY	Dec 21	28	23.00	21.7 ▲	14.4	1.6	FY21E	1.50	6.5	9MFY21	1.89	FY21E	2.52	9.1	1,380	759
ACPL	HOLD	Dec 21	200	179.82	11.2 ▲	120.5	1.5	FY21E	3.50	1.9	9MFY21	6.98	FY21E	9.83	18.3	137	23
MLCF	BUY	Dec 21	58	46.98	23.5 ▲	28.5	1.6	FY21E	1.00	2.1	9MFY21	2.37	FY21E	3.26	14.4	1,098	267
CHCC	HOLD	Dec 21	190	177.38	7.1 ▲	51.7	3.4	FY21E	1.00	0.6	9MFY21	11.44	FY21E	15.49	11.5	194	106

Engineering

	Stance	Target F	Price	LDCP	Upside (%)	BV (T)	P/B (T)	Divid	end	D/Y - F (%)	EPS		EP	S	P/E (F)	Shares ('mn)	Free Float ('mn)
MUGHAL	BUY	Dec 21	120	104.40	14.9 ▲	32.4	3.2	FY21E	3.00	2.9	9MFY21	9.97	FY21E	13.02	8.0	252	61
ASTL	BUY	Dec 21	55	43.44	26.6 ▲	37.4	1.2	FY21E	1.50	3.5	9MFY21	3.12	FY21E	3.73	11.6	297	74
AGHA	HOLD	Dec 21	35	33.73	3.8 ▲	22.6	1.5	FY21E	-	0.0	9MFY21	2.77	FY21E	3.48	9.7	576	120

Automobile Parts & Accessories

	Stance	Target P	rice	LDCP	Upside (%)	BV (T)	P/B (T)	Dividend	D/Y - F (%)	EPS	EPS	P/E (F)	Shares ('mn)	Free Float ('mn)
PTL	HOLD	Dec 21	75	69.13	8.5 ▲	40.5	1.7	FY21E -	0.0	9MFY21 5.71	FY21E 7.0	9.8	42	140

Fertilizer

	Stance	Target F	rice	LDCP	Upside (%)	BV (T)	P/B (T)	Dividend	D/Y - F (%)	EPS	;	EPS	P/E (F)	Shares ('mn)	Free Float ('mn)
FFC	BUY	Dec 21	131	106.10	23.5 ▲	33.4	3.2	CY21E 12.5	11.8	1QCY21	4.72	CY21E 15.56	6.8	1,272	700
EFERT	BUY	Dec 21	73	70.27	3.9 ▲	35.0	2.0	CY21E 10.2	14.5	1QCY21	4.82	CY21E 11.35	6.2	1,335	601
FFBL	BUY	Dec 21	30	26.41	13.6 ▲	14.9	1.8	CY21E 1.6	6.1	1QCY21	0.87	CY21E 3.31	8.0	1,291	327
FATIMA	HOLD	Dec 21	30	28.75	4.3 ▲	41.5	0.7	CY21E 2.5	8.7	1QCY21	1.80	CY21E 5.27	5.5	2,100	315

DISCLAIMER

This report has been prepared by Abbasi & Company (Private) Limited and is provided for information purposes only. Under no circumstances, this is to be used or considered as an offer to sell or solicitation of any offer to buy. While reasonable care has been taken to ensure that the information contained therein is not untrue or misleading at the time of publication, we make no representation as to its accuracy or completeness and it should not be relied upon as such. From time to time, Abbasi & Company (Private) Limited and or any of its officers or directors may, as permitted by applicable laws, have a position, or otherwise be interested in any transaction, in any securities directly or indirect to market risk and Abbasi & Company (Private) Limited accepts no responsibility whatsoever for any direct or indirect consequential or as a rising from any use of this report or its contents. In particular, the report takes no account of the investment objectives, financial situation, and needs of investors, who should seek further professional advice or rely upon their own judgment and acumen before making any investment. The views expressed in this report are those of Abbasi & Company (Private) Limited as a firm may have business relationships, including investment—banking relationships, with the companies referred to in this report. Abbasi & Company (Private) Limited does not act as a market maker in the securities of the subject company. Obsais & Company (Private) Limited or any officers, directors, associates or close relatives are not currently serving or have served in the past three years as a director or officer of the subject company at the time of issuance of this report. Abbasi & Company (Private) Limited or any officers, directors, associates or close relatives are not currently serving or have served in the past three years as a director or officer of the subject company. Abbasi & Company (Private) Limited or any officers, directors, associates or close relatives have not received compensation from the

VALIDITY OF THE PUBLICATION OR REPORT

The information may be subject to change without notice, its accuracy is not guaranteed, it may be incomplete or condensed and it may not contain all material information concerning the company, jurisdiction or financial instruments referred to in this report. The valuations, opinions, estimates, forecasts, ratings or risk assessments herein constitutes a judgment as of the date of this report and were based upon several estimates and assumptions and are inherently subject to significant uncertainties and contingencies. It can be expected that one or more of the estimates on which the valuations, opinions, estimates, forecasts, ratings or risk assessments were based will not materialize or will vary significantly from actual results. Therefore, the inclusion of the valuations, opinions, estimates, forecasts, ratings or risk assessments described herein is not to be relied upon as a representation and/or warranty by Abbasi & Company (Private) Limited and/or its other associated and affiliated companies, that:

- I. Such valuations, opinions, estimates, forecasts, ratings or risk assessments or their underlying assumptions will be achieved, and
- II. There is any assurance that future results or events will be consistent with any such valuations, opinions, estimates, forecasts, ratings or risk assessments stated therein

DEFINITION OF TERMS

TP	Target Price	DDM	Dividend Discount Model	FCF	Free Cash Flows
FCFE	Free Cash Flows to Equity	FCFF	Free Cash Flows to Firm	DCF	Discounted Cash Flows
PE	Price to Earnings Ratio	PB	Price to Book Ratio	BVPS	Book Value Per Share
EPS	Earnings Per Share	DPS	Dividend Per Share	ROE	Return of Equity
ROA	Return on Assets	SOTP	Sum of the Parts	JPB	Justified Price to Book

Ratings are updated to account for any development impacting the economy/sector/company, changes in analysts' assumptions or a combination of these factors.

VALUATION METHODOLOGY

To arrive at our Target Price, Abbasi & Company (Private) Limited uses different valuation methods which include:

- I. Discounted Cash Flow Model
- II. Dividend Discount Model
- III. Relative Valuation Model
- IV. Sum of Parts Valuation

PREPARED BY

Muhammad Fawad Naveed Phone: (+92) 42 38302028

Ext: 117

Email: fawad@abbasiandcompany.com

RESEARCH DEPARTMENT

6 - Shadman, Lahore Phone: (+92) 42 38302028; Ext: 116, 117 Email: research@abbasiandcompany.com web: www.abbasiandcompany.com

HEAD OFFICE

6 - Shadman, Lahore Phone: (+92) 42 38302028

Email: support@abbasiandcompany.com web: www.abbasiandcompany.com

BRANCH OFFICE

42 - Mall Road, Lahore Phone: (+92) 42 37320707

Email: support@abbasiandcompany.com web: www.abbasiandcompany.com